
AUXILIUM COLLEGE (Autonomous)



(Accredited by NAAC with A+ Grade with a CGPA of 3.55 in the 3rd Cycle)

Gandhi Nagar, Vellore - 632 006.



Controller of Examination


Annual Report

2022 - 2023



CONTENT

- 1. Introduction
- 2. The Important Events and Dates
 - a. Important Notification and last Dates
 - b. CA Test
 - c. Examinations
 - d. Results
- 3. Outcome of special Supplementary Examinations
- 4. Programme wise ODD Semester Results
- 5. Programme wise EVEN Semester Results
- 6. Graduation Outcomes
- 7. CoE's Presentation Report in the Passing Board
- 8. New Initiatives



1. Introduction

The office of the Controller of Examination of Auxilium College, Vellore facilitates, the Examination for the Students. The Examination committee prepares the schedule of the CIA Tests, Semester Examinations, Fee collection of regular and Arrear Papers. Based on the schedule, CoE office notifies and communicates its functions to the department, in the college website and notice board students. Due to Pandemic Covid-19 various efforts were taken to conduct online Examinations through just and fair means. Students are given demo classes to attend the online Examinations. The staff help desk and Examination conduct committee constantly attended queries of the students and facilitated the online Examinations. CIA Marks components and the results announcement are done through college website.

The following are the summaries of the activities done throughout the academic year 2020-21


2. The important events and dates:

a. Important Notification & last Date

Particulars	Dates					
i articulars	Odd Semester	Even Semester				
Examination fees payment	19.10.2022	02.03.2023				
without fine UG & PG	to	to				
(Regular & Arrear)	05.11.2022	14.03.2023				
Examination fees payment	06.11.2022	15.03.2023				
with fine UG & PG	to	to				
(Regular & Arrear)	10.11.2022	17.03.2023				

b. CA Test

Particulars	Dates					
Faiticulais	Odd Semester	Even Semester				
	08.09.2022	09.02.2023				
1 st CA Test UG & PG	to	to				
	15.09.2022	16.02.2023				
Additional CA (UG & PG)	24.09.2022					
(Only for 1 st year late	to	Not Applicable				
admission)	30.09.2022					
	29.10.2022	27.03.2023				
2 nd CA Test UG & PG	to	to				
	05.11.2022	01.04.2023				



c. Examinations


Particulars	Dates					
i articulars	Odd Semester	Even Semester				
Practical Examination for UG	14.11.2022	03.04.2023				
& PG (Regular & Arrear)	to	to				
	28.11.2022	29.04.2023				
Semester Examination for	03.12.2022	26.04.2023				
	to	to				
UG & PG (Regular & Arrear)	21.12.2022	22.05.2023				
Supplementary Examination for UG & PG	Not Applicable	28.06.2023				

d. Results

Particulars	Dates					
i articulars	Odd Semester	Even Semester				
Publication for UG & PG	02.01.2023	02.06.2023				
Semester Results	02.01.2020	02.00.2020				
Publication of						
Supplementary Examination	Not Applicable	04.07.2023				
Results						


3. Outcome of special Supplementary Examinations

Particulars	Even Semester
No. of Students applied (UG & PG)	56 & 16
No. of Students passed (UG & PG)	39 & 12



4. Programme - wise ODD Semester Results (November 2022)

Programme	Sem	ester I		Seme	Semester III			Semester V		
U.G.	Appeared	Passed	%	Appeared	Passed	%	Appeared	Passed	%	
History	52	22	42	33	19	58	38	16	42	
English 'A'	74	49	66	70	42	60	63	49	78	
English 'B'	48	17	35	62	37	60	43	37	86	
English 'C'	-	-	-	-	-	-	45	38	84	
Mathematics 'A'	63	46	73	60	50	84	51	46	90	
Mathematics 'B'	-	-	-	15	09	60	52	40	77	
Chemistry	47	32	68	42	28	67	41	21	51	
Zoology	46	16	35	51	34	67	42	25	60	
Physics	30	17	57	22	19	86	43	39	91	
Biochemistry	44	21	48	30	26	87	34	24	71	
Computer Science	52	34	65	46	32	70	45	30	67	
Microbiology	51	39	76	48	43	90	42	38	90	
Visual Communication	19	16	84	13	07	54	12	11	92	
Commerce 'A'	72	50	69	69	51	74	78	55	71	
Commerce 'B'	68	31	46	76	38	50	66	52	79	
Banking and Insurance	69	24	35	73	34	47	63	39	62	
Business Administration	70	35	50	67	44	66	53	47	89	
Hospital Administration	52	46	88	54	42	78	54	48	89	
Computer Applications 'A'	55	42	76	48	42	88	51	44	86	
Computer Applications 'B'	55	33	60	47	36	77	47	38	81	
Psychology	37	28	76	34	31	91	30	25	83	



Programme	Sen	nester I		Semester III			
P.G.	Appeared	Passed	%	Appeared	Passed	%	
English	29	22	76	38	27	71	
Mathematics	29	23	79	40	36	90	
Chemistry	13	06	46	17	09	53	
Zoology	10	09	90	16	16	100	
Physics	07	06	86	23	20	87	
Computer Science	09	06	67	20	18	90	
Electronic Media	04	04	100	01	01	100	
Commerce	41	29	71	36	28	78	
Business Administration	59	50	85	58	55	95	
Social Work	14	14	100	18	18	100	
Biochemistry	15	11	73	12	12	100	
Microbiology	17	13	76	13	13	100	



5. Programme - wise EVEN Semester Results (April 2023)

Programme	Seme	ester II		Semester IV			Semester VI		
U.G.	Appeared	Passed	%	Appeared	Passed	%	Appeared	Passed	%
History	50	31	62	32	26	81	37	26	70
English 'A'	71	47	66	69	49	71	62	52	84
English 'B'	45	20	44	60	40	67	43	36	84
English 'C'	-	-	-	-	-	-	45	39	87
Mathematics 'A'	61	56	92	60	56	93	49	48	98
Mathematics 'B'	-	-	-	15	12	80	52	44	85
Chemistry	46	35	76	42	28	67	41	26	63
Zoology	41	20	49	50	36	72	42	32	76
Physics	29	25	86	22	16	73	43	40	93
Biochemistry	43	27	63	30	30	100	34	34	100
Computer Science	52	42	81	46	28	61	45	43	96
Microbiology	51	45	88	47	41	87	42	41	98
Visual Communication	19	16	84	13	09	69	12	12	100
Commerce 'A'	71	43	61	69	58	84	77	67	87
Commerce 'B'	68	41	60	76	58	76	66	57	86
Banking and Insurance	67	33	49	71	42	59	61	41	67
Business Administration	67	36	54	63	47	75	52	49	94
Hospital Administration	50	33	66	54	39	72	54	52	96
Computer Applications 'A'	54	48	89	48	37	77	51	47	92
Computer Applications 'B'	55	38	69	47	32	68	47	39	83
Psychology	31	25	81	33	31	94	30	28	93



Programme	Sem	ester II		Semester IV			
P.G.	Appeared	Passed	%	Appeared	Passed	%	
English	29	25	86	37	25	68	
Mathematics	29	26	90	40	36	90	
Chemistry	13	07	54	17	12	71	
Zoology	10	09	90	15	15	100	
Physics	07	06	86	23	19	83	
Computer Science	07	06	86	20	20	100	
Electronic Media	04	04	100	01	01	100	
Commerce	40	29	73	36	34	94	
Business Administration	58	56	97	57	54	95	
Social Work	14	14	100	18	18	100	
Biochemistry	15	15	100	12	12	100	
Microbiology	16	15	94	13	13	100	

6. Graduation Outcomes

				No. of Students Passed in					
Degree	Appeared	Passed	Pass %	Exemplary	Distinction	I Class	II Class	III Class	
UG	985	827	84	7	180	468	161	11	
PG	289	258	89	-	78	166	14	-	

7. CoE's Presentation report in the Passing Board

Result Analysis was carried out and presented in the Passing Board for approval of ODD Semester on 02.01.2023 and Even Semester 02.06.2023.



8. New Initiatives

Following details has been carried out in the Office of the Controller of Examination:

- To promote the Green environment ambient the softcopy of the photocopy of Examination was made available through student login and same was made available to the staff for the Revaluation.
- Promoting the jute bags and avoiding the usage of plastic bags for any examination purpose.
- Lessening of papers for the printing of the Continuous Assessment examination questions, by using A5 paper size.
- For Continuous Assessment of Part IV courses related to the Competitive Examinations the question was made available in the form of IT – enabled MCQ on the LMS in the ERP portal.
- At the end of every semester students verify their Continuous Assessment marks and submit it in student's login which promotes transparency and eco-friendliness.

Sz. Jagaceli

(Dr. (Sr.) Arokia Jayaceli A) Controller of Examinations

